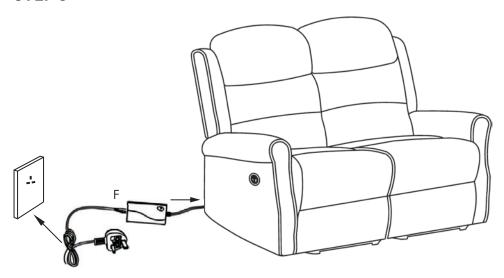
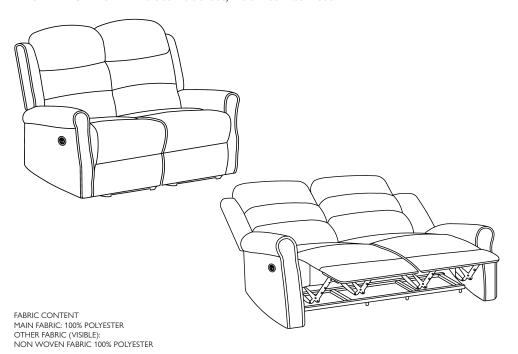
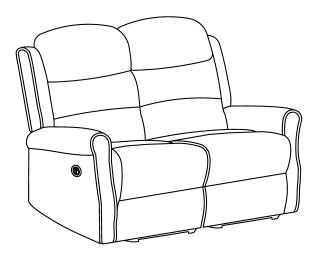
STEP 3



STEP 4

To use your recliner: BACK BUTTON - Lowers Footrest, Raises Backrest FRONT BUTTON - Raises Footrest. Reclines Backrest





KY102 RECLINER SOFA

Thank you for your purchase. The following care instructions will allow you to make the most of your sofa; helping to prolong the look and life of it by preventing wear and damage.

IMPORTANT INFORMATION PLEASE ENSURE YOU READ THIS LEAFLET BEFORE USING YOUR SOFA. DO NOT DISCARD OF ANY PACKAGING UNTIL YOU HAVE CHECKED THE PRODUCT THOROUGHLY.

CARING FOR YOUR SOFA

- Pre-brush fabric with a soft brush and then gently vacuum.
- Plump any accent/removable cushions regularly to prevent them becoming mis-shaped or flat.
- Use a microfibre cloth to remove dust from wooden surfaces.
- In the event of a spill or stain, use specialist upholstery cleaner or cleaning services.
- Avoid contact with sharp objects such as buckles, toys and jewellery as these can easily snag, tear and/or pull the fabric.

SUNLIGHT AND HEAT DAMAGE

- Avoid contact with direct sunlight. If needed, move items or change their position to avoid the same area being exposed to repeated sunlight/heat.
- Do not place your sofa close to fire places and/or radiators.
- Hot objects such as mugs/plates can permanently mark the fabric and wood, avoid placing these on the sofa.

PARTS LIST

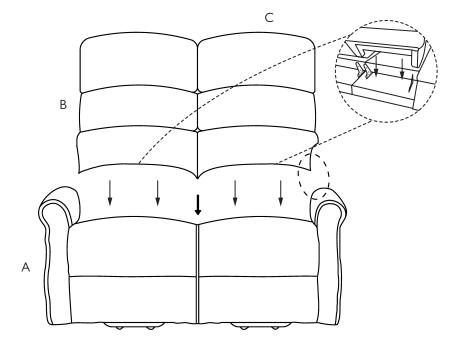
IAKIS LIST			
IMAGE	DESCRIPTION	PART NO.	QTY
	Seat	Α	1
	Back (L)	В	1
	Back (R)	С	1
	Ear (L)	D	1
	Ear (R)	E	1
	Wires and Transformer	F	1

ASSEMBLY INSTRUCTIONS

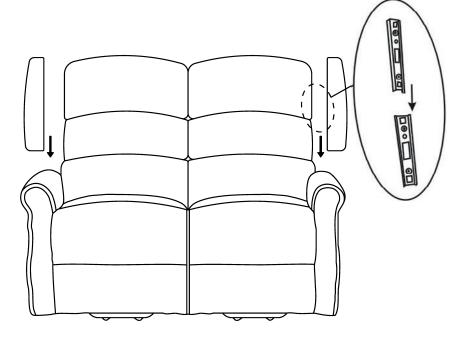
Unpack your sofa and check that all the parts on the Parts List are present. If any are missing, please contact the retailer from whom you purchased the product.

We would advise having two people to assemble this product. Assemble this product on a clean and stable surface.

STEP 1



STEP 2



USER GUIDANCE & SAFETY WARNINGS

- Please keep these instructions for future reference.
- Once items are fully assembled, they are not returnable unless faulty.
- Assembly should be carried out by a competent person.
- No liability will be accepted for damage or injury caused by incorrectly installed or assembled furniture.
- This is an electrical item and should only be used indoors in a dry environment.
- Always check that nothing is obstructing the free movement of the chair or left under the chair e.g. children, pets, solid objects.
- This furniture should only be operated by a responsible adult - do not allow children to operate the mechanism and any children in the area must be supervised at all times.
- Never sit on the leg rest as this will damage the furniture and may cause it to tip over.
- Never allow more than one person to sit on the chair at one time as this will damage the furniture and may cause it to tip over.
- If any part of the furniture is faulty, stop using and contact the customer service department from where you purchased the product.
- Ensure cables are safely stored to avoid trip hazards, and to prevent cables becoming trapped in the chair mechanism.

- Do not allow children or pets to climb or jump on the sofa.
- Avoid the risk of entrapment by using the sofa as intended; sitting facing forward on the seat.
- Before first use, the chair should be tested to ensure that all functions are working correctly.
- Keep small parts away and out of reach of children and pets.
- Do not exceed the weight limit: 140kg/22st/311lbs per seat

